Creating Reports & Getting Results Out of AASHTO BrDR

Amjad Waheed, P.E. Assistant Administrator Office of Structural Engineering

August 5, 2015



Ohio Department of Transportation

AASHTOWare Br Design and Rating

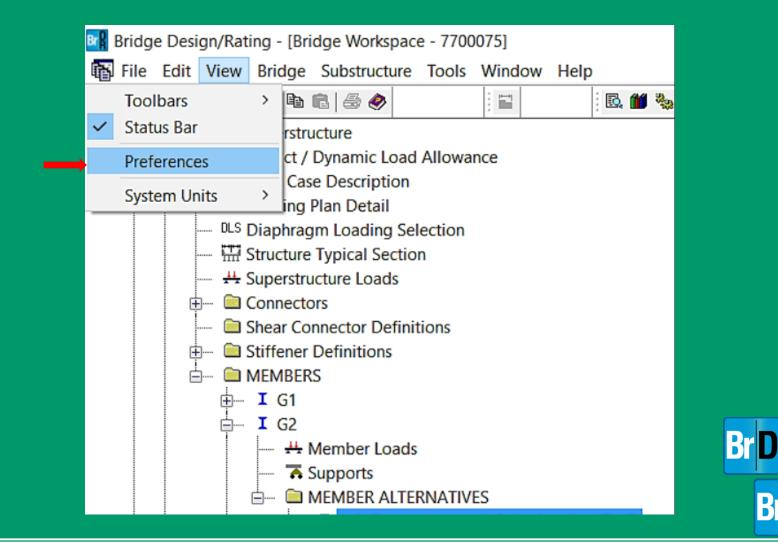
Preference Settings
 Analysis Setting
 Output Setting at Member Alt. Level
 Reports













Getting Results

B

Preferences	×
Bridge Explorer Bridge Workspace Confirmations Analysis Report Tool	ОК
Options Image: Second system Image: Second system Image: Second system	Cancel
✓ Validate before saving	<u>H</u> elp
Display the entered number of decimal positions	
Rating Live Load Distribution Factor	
Compute simple beam distribution factor based on:	
LFD/ASD AASHTO Standard Specifications for Highway Bridges Article 3.6.3	
AASHTO Manual for Bridge Evaluation Article 6B.6.2.2	
LFD/ASD Distribution Factor for Exterior Beams	
Use only lever rule for exterior beams	
	Br B



R

Preferences	×
Bridge Explorer Bridge Workspace Confirmations Analysis Report Tool	ОК
Default Analysis Settings Template	Cancel
ODOT_LFD_Legal_SHV_Rating	
Analysis Output Folder	Help
Use the current user's "My Documents" folder	
C:\Users\Amjad\Documents	
✓ Issue warning at startup for network drive	
Analysis Output Viewer	
Use <u>a</u> lternate viewer Browse	
Floorbeam Analysis	
Automatically save the new computed stringer reactions	
Remove previous analysis results before beginning a new analysis.	μ
✓ Validate before substructure analysis	В
	D





D R

BrR

Bridge Explorer Bridge Workspace Confirmations Analysis Report Tool OK Default Analysis Settings Template Image: Cancel Image: Cancel ODOT_LFD_Legal_SHV_Rating Image: Cancel Image: Cancel Analysis Output Folder Image: Cancel Image: Cancel Image: Discrete the current user's "My Documents" folder Image: Browse Image: Cancel C\Users\Amigd\Documents Image: Cancel Image: Cancel Image: Cancel Image: Cancel	Preferences	×
Analysis Output Folder Use the current user's "My Documents" folder C:\Users\Amjad\Documents C:\Users\Amjad\Documents Issue warning at startup for network drive Analysis Output Viewer Use alternate viewer Floorbeam Analysis	Default Analysis Settings Template	
Use <u>a</u> lternate viewer Browse Floorbeam Analysis	Analysis Output Folder Use the current user's "My Documents" folder C:\Users\Amjad\Documents	<u>H</u> elp
 Remove previous analysis results before beginning a new analysis. Validate before substructure analysis 	Automatically save the new computed stringer reactions	



Getting Results

D R

BrR

Preferences	×
Bridge Explorer Bridge Workspace Confirmations Analysis Report Tool	OK Cancel
Default Folders Bridge Explorer: Browse	<u>H</u> elp
Bridge Workspace Browse	





Analysis Setting Output Controls

O Design Review Rating	Rating Method: LFD ~	
Analysis Type: Line Girder ✓ Lane/Impact Loading Type: As Requested ✓	Apply Preference Setting: None	
Vehicles Output Engine Description Tabular Re ults: Dead Load Action Report LFD Critical Loads Report Live Load Action Report Truss Panel Point Concurrent Forces Report Truss Panel Point Maximum Forces Report	AASHTO Engine Reports: Miscellaneous Reports: Girder Properties Summary Influence Line Loading Detailed Influence Line Loading Capacity Summary Capacity Detailed Computations FE Model for DL Analysis FE Model for DL Analysis FE Model for LL Analysis FE Model for LL Analysis LL Influence Lines FE Model LL Influence Lines FE Actions LL Distrib. Factor Computations	
Select All Clear All	Select All Clear All	D B Br R
G	etting Results	9

R

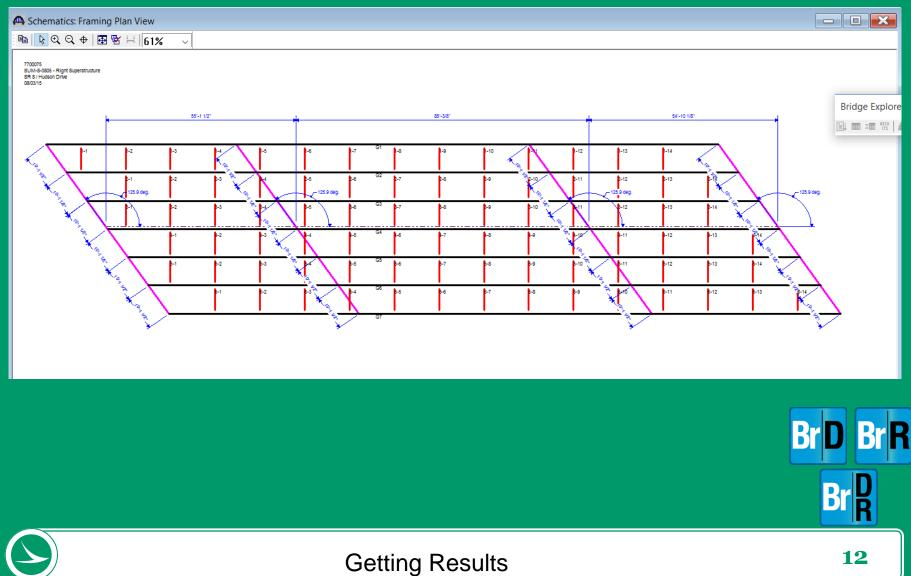
Member Alternate Controls

			or			
Description Specs	Factors Engine	Import Contr	ol Options			
<u>D</u> escription:				Material Type:	Steel	
			-	Girder Type:	Plate	
			\sim	Default <u>U</u> nits:	US Customary \sim	
Girder property ing Schedule ba Cross-section Self Load Load case: El Additional self lo Additional self lo	ngine Assigned	End bearing I Left: Right:	Default rating me		nple DL, continuous LL	Bridge

Member Alternate Controls

B ,	Bridge Explorer (35 Bridge Design/Rating b	ridges retrieved for the current folder, all rows retrieved)	
	Bridge Workspace - 7700075	A Member Alternative Description	
	i :	Member Alternative Description	
		Member Alternative: Left Superstructure Left 1st Interior	
		Description Specs Factors Engine Import Control Opt	ions
	🚟 Structure Typical S	LRFD	LRFR
		 Points of Interest Generate at tenth points Generate at section change points Generate at user-defined points Generate at stiffeners Allow moment redistribution Use Appendix A6 for flexural resistance Allow plastic analysis Ignore long, reinf in negative moment capacity Consider deck reinf. development length Distribution Factor Application Method By axle By POI 	 Points of Interest Generate at tenth points Generate at section change points Generate at user-defined points Generate at stiffeners Allow moment redistribution Use Appendix A6 for flexural resistance Allow plastic analysis Evaluate remaining fatigue life Ignore long, reinf in negative moment capacity Include field splices in rating Consider deck reinf, development length Distribution Factor Application Method By axle By POI
	···· · · · · · · · · · · · · · · · · ·	LFD	ASD
	Si R D R H E La	Points of Interest Generate at tenth points Generate at section change points Generate at user-defined points Allow moment redistribution Allow plastic analysis of cover plates Include field splices in rating Include bearing stiffeners in rating Allow plastic analysis Include bearing stiffeners in rating Allow plastic analysis	 Points of Interest Generate at tenth points Generate at section change points Generate at user-defined points Ignore long, reinf in negative moment capacity Consider deck reinf. development length
		Getting Results	11

Framing Plan View



12

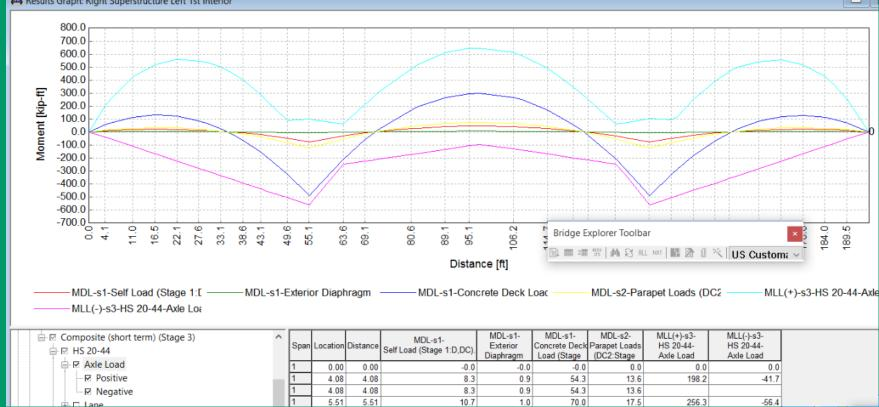
Cross-Section View

Schematics: Bridge Typical Cross Section View	
Image: Image	Brid
54'-11"	
54'-9"	— •
51'-6"	
Deck Thickness 8 1/2" Travelway 1 Haunch Th. 2 7/8" Haunch Th. 2 7/8"	Hounob Th 2 7/8"
$\begin{array}{c c c c c c c c c c c c c c c c c c c $	Haunch Th. 27/8
6@8'-2 1/2" = 49'-3"	-2"
	BrR
Getting Results	13

Output – Tables & Graphs

A Results Graph: Right Superstructure Left 1st Interior







BrR

Br



- Bridge Explorer
- Bridge Workspace
- Post Bridge Analysis





Summary Report

Ealt view Brid	ige i	0019	window Heip							
🖬 🖆 🎦 🎘 🕷	B C	6	e 🖉	🖪 🏙 🐜		_				
ll Bridges		BID	Bridge ID	Bridge Name	District	County	Facility	Location	Route	Feature Intersected M
Templates		37	2500612	FRA-023R-0832	Dist 02	Franklin	US 23	0.36 MI. N. OF SR-104	23	CSX & NS RAILROA
eleted Bridges		36	5202493	MED-71-0342 L	Dist 03	Medina	IR 71	1.54 mi N of SR83	71	Over W.&L.E R/R
			2510020	FRA-70-1373R	Not Applicable	Franklin	IR 70	0.5 miles E of Scioto Rvr	70	Short St.
		34	7803362	TRU-80-0155R	04		IR 80	TRU		RR
		33	7837659	TRU-C0046-0002	Dist 02		CH 46	1500 FT SE of SR 11		Squaw Creek
		32	0249610	ALL-ML11-0010	01	Allen	ML11	Over Ottawa River	11	Ottawa River
		31	7700075	SUM-8-0805	04	Summit	SR 8	1.94 mi N of SR 59	8	Hudson Drive
		30	Simple DL-Cont LL-Splice	Simple DL Splice	Unknown	Unknown (P)	N/A	N/A	-1	N/A
		29	Splice Example	Splice Example					-1	
		28	Gusset Plate Example	Gusset Plate Example	Dist 01			Some Highway		
		27	MultiCell Box Examples	Multi Cell Box Examples					100	
		26	LFD Curved Guide Spec	LFD Curved Guide Spec Example					1	
		25	Culvert Example 1	Culvert Example 1					STH60	
		24	Visual Reference 1	Visual Reference 1	Dist 01	Clark	1-76	WAITSFIELD	I-76	MAD RIVER
		23	LRFD Substructure Example 4	LRFD Substructure Example 4 (NHI Hammer Head)					-1	
		22	LRFD Substructure Example 3	LRFD Substructure Example 3						
		21	LRFD Substructure Example 2	LRFD Substructure Example 2			SR 4034	ERIE COUNTY	4034	FOUR MILE CREEK
		20	LRFD Substructure Example 1	LRFD Substructure Example 1						
		19	TrussTrainingExample	Truss Training Example					5	
		18	FLine GF TrainingBridge3	FloorLine GF Training Bridge 3	Dist 01	Adams	1-95	NY	15	
		17	FLine FS TrainingBridge2	FloorLine FS Training Bridge 2	Dist 02	Allen	1-75	GNV	-1	
		16	FLine GFS TrainingBridge1	FloorLine GFS Training Bridge 1	Dist 01	Adams	1-75	JAX	-1	
		15	FSys GF TrainingBridge3	FloorSystem GF Training Bridge 3	Dist 07	Auglaize	1-95	ATL	-1	
		14	FSys FS TrainingBridge2	FloorSystem FS Training Bridge 2	Dist 11		1-95	NYC	-1	
		13	FSys GFS TrainingBridge1	FloorSystem GFS Training Bridge 1	Dist 06	Columbiana	NJ-Turnpike	NJCity	-1	
		12	TimberTrainingBridge1	Timber Tr. Bridge1 (ASD)					-1	
		11	RCTrainingBridge1	RC Training Bridge1(LFD)					-1	

BrD BrR







Summary Report

Bridge Rating Results

	System of Units O US Customary O SI / Metric Lane/Impact Loading Type Display Format Mutiple rating levels per row V														
	Bridge Id	Vehicle	Inventory Rating Factor	Operating Rating Factor	Legal Operating Rating Factor	Legal Rating Factor		Permit Operating Rating Factor	Permit Rating Factor	Inventory Rating Method	Operating Rating Method	Legal Operating Rating Method	Legal Rating Method	Permit Inv Rating M	
	2510020	HS 20-44	1.633	2.727						LFD	LFD				
	2510020	NRL			2.602							LFD			
	7803362	HS 20-44	1.362	2.275						LFD	LFD				
	7803362	NRL			2.940							LFD			
	7837659	HS 20-44	1.288	2.868						LFD	LFD				
	7837659	NRL			2.486							LFD			
<u> </u>	0249610	HS 20-44	1.267	2.237				LFD LFD							
	0249610	NRL			2.100							LFD			
<	<														
Show up-to-date results only															
Vie	w Structure F	Rating Res	sults S	ave All											
	Br D													Br	



D R

Br

Summary Report

	Report Ty _f Rating Re	pe Isults Sumr	mary		Lane/Impact Loading Type Display Format As Requested Detailed Mutiple rating levels per row												
H3 2044 H3 2044 Ade Load LFD LFD 56.13 2-(0.0) 55.13 2-(0.0) 55.13 2-(0.0) 55.13 2-(0.0) 55.13 2-(0.0) 55.13 2-(0.0) 55.13 2-(0.0) 55.13 2-(0.0) 55.13 2-(0.0) 55.13 2-(0.0) 55.13 2-(0.0) 97.65 2-(50.0) 97.65 2-(10.0	Live Load		Rating Method	Load Rating	Load Rating	Load Rating	Load Rating	Load Rating	inventory	Operating Rating Factor	Legal Operating Rating Factor	Permit Inventory Rating Factor	Fermit Operating	Location	Location	Location	Operatin Locatio Span-(%
NRL Avde Load LFD 82.86 2.072 1 1 SU4 Avde Load LFD 77.25 2.861 1 1 SU5 Avde Load LFD 80.83 2.367 1 1 SU7 Avde Load LFD 83.57 2.345 1 1 OH-2F1 Avde Load LFD 74.87 83.5 1 1 OH-2F1 Avde Load LFD 74.87 83.03 3.083 1 1 OH-4F1 Avde Load LFD 78.03 84.160 2.890 1 1 1 OH-4F1 Avde Load LFD 123.31 I I I I I Bridge Explorer Toolbar I I I I I I I Im<						,		<u>_</u>	1.741	2.907							
SU4 Axie Load LPD 77.25 2.861				51.68	86.30				1.435	2.397				97.65	2 - (50.0)	97.65	2 - (50
SU5 Axle Load LFD 80.83 2.607																	
SU6 Axle Load LFD 81.48 2.345 0 0 SU7 Axle Load LFD 83.57 2.157 0 0 OH-3F1 Axle Load LFD 72.52 4.835 0 0 OH-3F1 Axle Load LFD 74.87 Bridge Workspace Toolbar 3.255 0 0 OH-4F1 Axle Load LFD 78.03 0 0 0 0 OH-5C1 Axle Load LFD 123.31 0 0 0 0 Bridge Explorer Toolbar Image Mice Mice Mice Mice Mice Mice Mice Mic																	
SU7 Axle Load LFD 83.57 2.167 4.835 0 0 OH-3F1 Axle Load LFD 74.82 8 22.55 0 0 0 OH-4F1 Axle Load LFD 78.03 8 0																	
OH-2F1 Axle Load LFD 72.52 OH-3F1 Axle Load LFD 74.87 OH-4F1 Axle Load LFD 78.03 OH-5C1 Axle Load LFD 123.31																	
OH-3F1 Axle Load LFD 74.87 OH-4F1 Axle Load LFD 78.03 OH-5C1 Axle Load LFD 123.31 Bridge Explorer Toolbar Bridge Explorer Toolbar Image Bridge Explorer Toolbar Bridge Explorer Toolbar Image Bridge Explorer Toolbar Axle Load LFD Value Bridge Explorer Toolbar Image Bridge Explorer Toolbar Bridge Explorer Toolbar Bridge Explorer Toolbar Bridge Explorer Toolbar Bridge Explorer Toolbar Bridge Explorer Toolbar Bridge Explorer Toolbar Bridge Explorer Toolbar Bridge Explorer Toolbar Bridge Explorer Toolbar Bridge Explorer Toolbar Bridge Explorer Toolbar Bridge Explorer Toolbar Bridge Explorer Toolbar Bridge Explorer Toolbar Bridge Explorer Toolbar Bridge Explorer Toolbar Bridge Explorer Toolbar Bridge Explorer Toolbar Bridge Explorer Toolbar Bridge Explorer Toolbar Bridge Explo																	
OH4F1 Axle Load OH5C1 Axle Load LFD 123.31 Image: Nonspice footbal Image: Nonspice footbal<							Bridge Worl	rspace Toolbar			2 2 2 2						
OH-5C1 Axle Load LFD 123.31 Image: Regime Version 6.7.0.3001											2.890						
Bridge Explorer Toolbar ■ ■ ■ ■ ■ ■ ■ ■ ■ ■ ■ ■ ■ ■ ■ ■ ■ U N US Custome × AASHTO LFR Engine Version 6.7.0.3001								+									
	OH-5C1	Axle Load	LFD			123.31	Brid	ge Explorer Too	lbar		×						



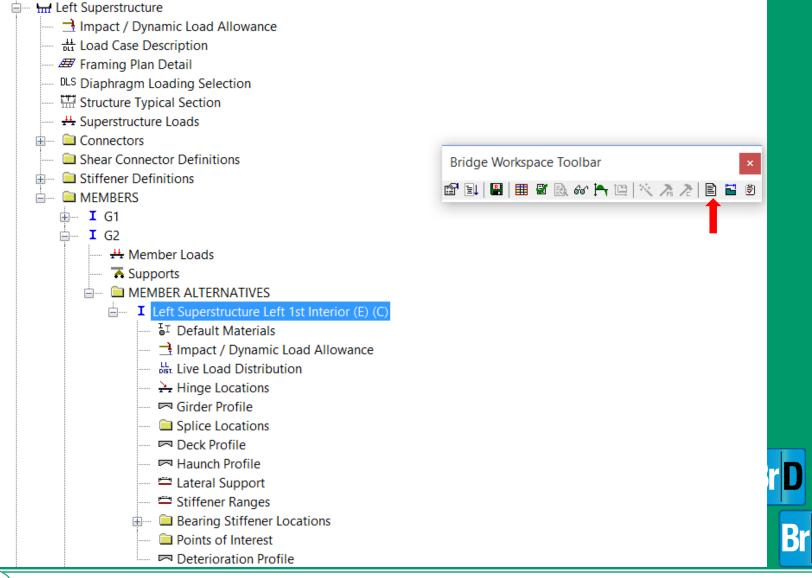
Analysis Summary Report

Re	port Ty	/pe			S	tage				Live	Load			Live Loa	d Type		
Liv	/e Loai	Actions					te (short te	erm) (Sta	qe 3)	~ HS	20-44		~	and the second second			~
liters									T (
_																	
	0	Location			Negative Moment		Negative Shear	Positive Axial	Negative Axial	Positive	Negative	Positive	Negative X Deflection	Positive	Negative	% Impact	% Impact
	Span	(ft)	Span	(kip-ft)	(kip-ft)	(kip)	(kip)	(kip)	(kip)	(kip)	(kip)	(in)	(in)	(in)	(in)	Pos Reaction	Neg Reaction
	1	0.00	0.0	0.00	0.00	61.04	-11.59	0.00	0.00	61.04	-11.59	0.0000	0.0000	0.0000	0.0000	27.758	27.758
	1	5.51	10.0	270.10	-59.21	49.33	-11.00	0.00	0.00	01.04	11.00	0.0000	0.0000	0.0412	-0.0762	21.100	21.750
		11.03	20.0	449.08	-118.43	41.31	-11.08	0.00	0.00			0.0000	0.0000	0.0798	-0.1432		
-	1	11.75	21.3	466.25	-126.20	40.28	-11.09	0.00	0.00			0.0000	0.0000	0.0845	-0.1508		
	1	16.54	30.0	544.43	-177.64	33.50	-13.84	0.00	0.00			0.0000	0.0000	0.1128	-0.1938		
-	1	22.05		585.86	-236.85	26.00	-21.63	0.00	0.00			0.0000	0.0000	0.1378	-0.2215		
-	1	24.75		582.03	-265.83	22.56	-25.35	0.00	0.00			0.0000	0.0000	0.1461	-0.2260		
-	1 1	27.57	50.0	571.89	-296.06	19.15	-29.13	0.00	0.00			0.0000	0.0000	0.1518	-0.2244		
	1	33.08	60.0	524.55	-355.28	12.92	-37.17	0.00	0.00			0.0000	0.0000	0.1522	-0.2053		
	1	35.67	64.7	478.87	-383.12	10.16	-40.85	0.00	0.00		-	0.0000	0.0000	0.1469	-0.1884		
	1	37.75	68.5	434.33	-405.46	8.14	-43.70	0.00	0.00			0.0000	0.0000	0.1402	-0.1720		
	1	38.59	70.0	415.85	-414.49	7.35	-44.84	0.00	0.00			0.0000	0.0000	0.1370	-0.1648		
	1 1	44.10	80.0	264.88	-473.70	2.55	-51.74	0.00	0.00			0.0000	0.0000	0.1076	-0.1126		
	1	49.62	90.0	94.54	-532.91	1.92	-57.83	0.00	0.00			0.0000	0.0000	0.0626	-0.0551		
	1	50.75	92.1	96.69	-545.08	1.92	-58.98	0.00	0.00			0.0000	0.0000	0.0512	-0.0429		
	1	55.13	100.0	105.04	-592.13	1.91	-63.12	0.00	0.00	71.07	-6.74	0.0000	0.0000	0.0000	0.0000	27.758	27.758
	2	0.00	0.0	105.04	-592.13	66.04	-4.83	0.00	0.00	71.07	-6.74	0.0000	0.0000	0.0000	0.0000	27.758	27.758
	2	8.50	10.0	61.98	-263.40	58.39	-4.72	0.00	0.00			0.0000	0.0000	0.0650	-0.1254		
	2	8.62	10.1	61.43	-262.84	58.30	-4.72	0.00	0.00			0.0000	0.0000	0.0657	-0.1273		
	2	15.37	18.1	266.57	-230.37	52.93	-4.75	0.00	0.00			0.0000	0.0000	0.1027	-0.2402		
	2	17.01	20.0	312.63	-222.50	51.54	-5.21	0.00	0.00			0.0000	0.0000	0.1098	-0.2676		
	2	21.62	25.4	429.35	-200.30	47.46	-8.30	0.00	0.00			0.0000	0.0000	0.1253	-0.3408		
	2	25.51	30.0	516.25	-181.59	43.82	-11.28	0.00	0.00			0.0000	0.0000	0.1334	-0.3951		
	2	34.01	40.0	640.85	-140.69	35.53	-18.68	0.00	0.00			0.0000	0.0000	0.1378	-0.4841		
	2	34.62		646.59	-137.76	34.93	-19.25	0.00	0.00			0.0000	0.0000	0.1375	-0.4888		
	2	42.52		677.79	-99.78	27.15	-27.20	0.00	0.00			0.0000	0.0000	0.1273	-0.5184		
	2	47.62		666.13	-122.99	21.91	-32.21	0.00	0.00			0.0000	0.0000	0.1338	-0.5061		
_	2	51.02		642.48	-139.14	18.67	-35.58	0.00	0.00			0.0000	0.0000	0.1364	-0.4845		
	2	59.52		513.57	-179.55	11.20	-43.87	0.00	0.00			0.0000	0.0000	0.1320	-0.3955		
_	2	60.62		490.65	-184.77	10.35	-44.91	0.00	0.00			0.0000	0.0000	0.1302	-0.3812		
	2	68 02	80.0	311 52	-219.96	5 20	-51.58	0.00	0.00			0 0000	0 0000	0 1087	-0.2681		



R









Username: brr

Date: Tuesday, August 04, 2015 00:33:48

Bridge ID 7700075 SUM-8-0805

NBI Structure ID (8): 7700075 Description: rated by APM, from Stage 3 plans, rated 6/2015 checked by JBD, 4/2015

Three span (55.13'-85.03'-54.83') continuous steel plate griders with 8.5" composite reinforced concrete deck.

Superstructure Definition Left Superstructure

Member G2 Link with: None Description: Left Superstructure Left 1st Interior

Member Alternative Left Superstructure Left 1st Interior

Description:	
Description	
Material Type:	Steel
Girder Type:	Plate
Member units:	US Customary
Girder property input metho	d: Schedule based
Left end X:	(in)
Right end X:	(in)
Additional Self Load:	(kip/ft)
Additional Self Load %:	(%)





Report Type: BWS Report Report New Open	✓ Advanced ✓ ✓ Merge Save	Begin each topic on a new page when printed Save As Generate			
T		DR67 > Report Definitions > Bridge Workspace	~ Ū	Search Bridge Work	
	Organize New folder			• •	• 🔟 🕐
	\land OneDrive	Name	Date modified	Туре	Size ^
	瀺 Amjad Waheed	BWS Report for floor system floorbeam	6/30/2015 11:49 A	ABR File	36 K
	🧢 Amjad PC	BWS Report for floor system girder-floor	6/30/2015 11:49 A		38 K
	🔚 Desktop	BWS Report for floor system girder-floor	6/30/2015 11:49 A		54 K
	Documents	BWS Report for floorline floorbeam-strin	6/30/2015 11:49 A	ABR File	48 K
	Downloads	BWS Report for floorline girder-floorbea	6/30/2015 11:49 A	ABR File	49 K
	Music	BWS Report for floorline girder-floorbea	6/30/2015 11:49 A	ABR File	69 K
	Pictures	BWS Report for frame pier.abr	6/30/2015 11:49 A	ABR File	11 K
	Videos	BWS Report for multicell box.abr	6/30/2015 11:49 A	ABR File	15 K
	UCCOS	BWS Report for pile bent pier.abr	6/30/2015 11:49 A	ABR File	10 K
	-	BWS Report for ps girders.abr	6/30/2015 11:49 A	ABR File	47 K
	Amjad (D:)	BWS Report for RC Box Culvert.abr	6/30/2015 11:49 A	ABR File	З К 🗸
	Libraries	<			>
	File name	c: [~	AASHTOWare Bridg	
	rite tiatio	e.	·*·		
				Open	Cancel
					Brk
	G	etting Results			22

C:\Users\Amjad\Documents\A	ASHTOWARE\BrDR67\Reports\B 🔎 👻 🙋 C:\Users\Amjad\Documents ×	
File Edit View Favorites Tools Help		
숽 🥘 Google 🥘 Merriam-Webster 🖉 FB	🖉 Twitter 🦉 Einthusan.com 🦉 Bookmarks 🛕 ApnaView 餐 Desi Tashan 餐 G	c
Bridge		
Bridge Id:	7700075	
Structure Number:	7700075	
Name:	SUM-8-0805	
Creation Timestamp:	Sunday, August 02, 2015 23:55:49	
Last Modified Timestamp:	Monday, August 03, 2015 23:55:45	
Description:	rated by APM, from Stage 3 plans, rated 6/2015 checked by JBD, 4/20	1
	120.67' out to out width. SBR-1-13 railings with SBR-2-13 median bar	1
	included in strength calculations.	
Location:	1.94 mi N of SR 59	
Bridge Completely Defined Indicator:	FALSE	
Template Indicator:	FALSE	
Facility Carried:	SR 8	
Feature Intersected:	Hudson Drive	
Year Built:	2015	
System Of Units:	US Customary	
Route Number:	8	
Length:	200.54	
Mile/Km Post:	8.05	
Recent ADTT:	6273	
District:	D	
County:	77	
Owner:	1	Brk
Maintainer:	1	K
Administrative Area:		

Getting Results

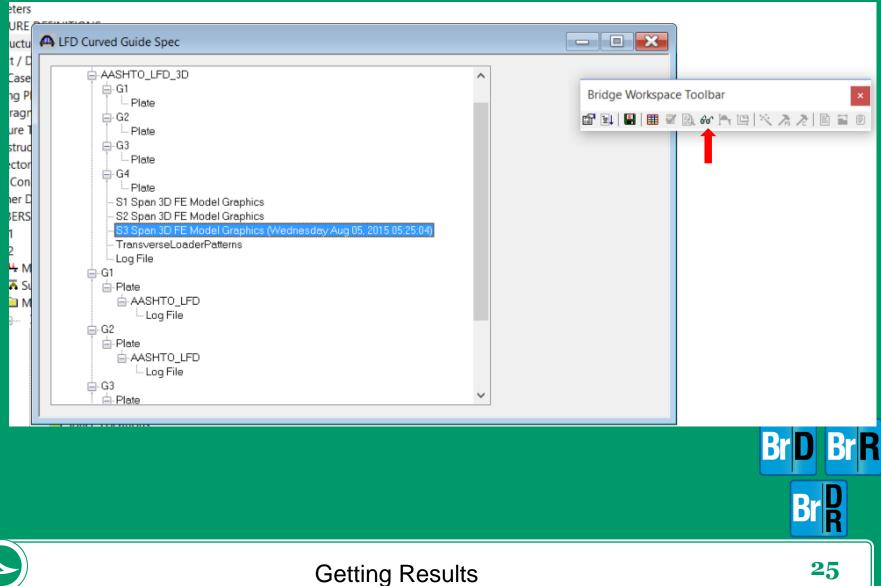
A Specification Checks for Right Superstructure Left	1st Interior - 30 of 1323
Span 2 - 13.95 ft.	Specification Reference
	10.48.4.1.Mr Noncomposite Mr Calculation
	10.48.4.1.Rb Noncomposite Rb Calculation
	✓ 10.48.8 LED Shear Calculations
	NA 10.50.1.1.2 Composite Compact Positive Moment Section
	✓ 10.50.1.2 Noncompact Positive Moment Members
	10.50.1.2.Rb Composite Rb Calculation
🗀 Span 2 - 39.95 ft.	NA 10.50.2.1 C Bridge Explorer Toolbar
	▼ 10.50.2.2)
🗀 Span 2 - 46.45 ft.	🗎 10.50.2.2 (🗐 🎟 🍱 🎼 🖓 🖓 🕄 ALL NXT 🛄 🎦 🕕 📉
🗀 Span 2 - 51.02 ft.	NA 10.53.1.2
🗀 Span 2 - 52.95 ft.	✓ 6B.4 Steel Combined Moment and Shear
	✓ 6B.4 Steel Flexure Moment
	✓ 6B.4 Steel Flexure Overload
	✓ 6B.4 Steel Flexure Stress
	✓ 6B.4 Steel Shear Stress
	Depth of web in compression in the Elastic Range (Dc)
	First Yield Moment (My) Calculations for All Sections
	✓ LED General Steel Flexural Results
- Span 2 - 85.03 ft.	LFD Steel Elastic Section Properties
	Plastic Moment (Mp) for Composite Sections in Negative Moment
	Plastic Moment (Mp) for Composite Sections in Positive Moment
	NA Plastic Moment (Mp) for Noncomposite Sections
Span 3 - 10.97 ft.	Steel Stresses for Sections in Positive Flexure
🗎 Span 2 12/12 ft	

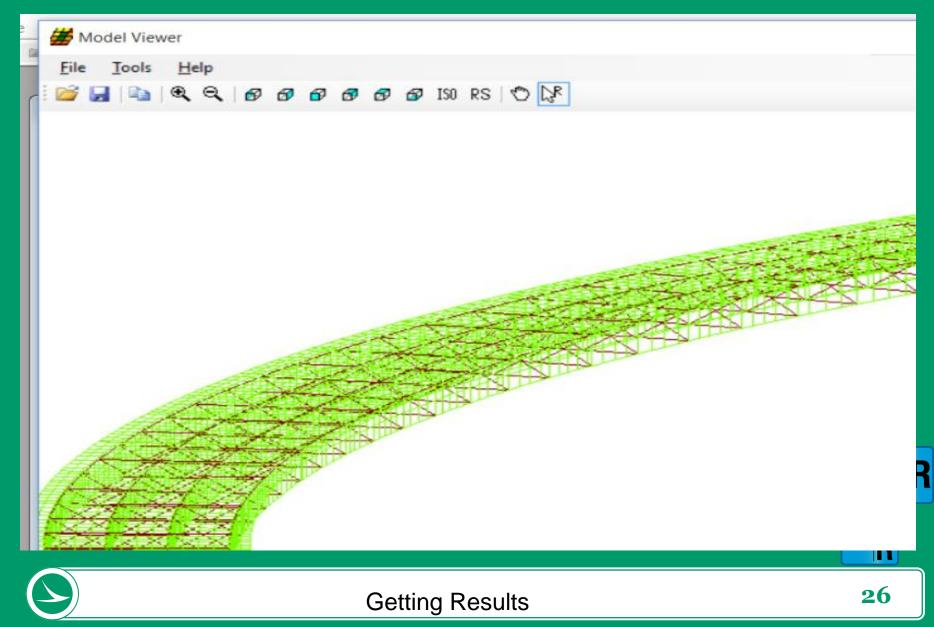




Getting Results

x





→ ✓ ↑ 📜 > Amjad PC >	Documents	> AASHTOWARE > BrDR67 > LFDCurvedGuid	leSpec > CurvedStruc	tureDefinition > AAS	HTO_LFD_3D > S2 Span > Data
Quick access	^ [Name ^	Date modified	Туре	Size
amjad	*	3D.std	8/5/2015 5:24 AM	STD File	926 KB
L Desktop	*	ElementActions.FeResults	8/5/2015 5:25 AM	FERESULTS File	661 KB
Downloads	*	ElementNodalForces.FeResults	8/5/2015 5:25 AM	FERESULTS File	1,938 KB
b Dropbox	*	FiniteElementModel.FEM	8/5/2015 5:24 AM	FEM File	2,106 KB
iCloud Drive	*	NodalDisplacements.FeResults	8/5/2015 5:25 AM	FERESULTS File	576 KB
iCloud Photos		NodalReactions.FeResults	8/5/2015 5:25 AM	FERESULTS File	81 KB
	*	SuperstructureDef Stage 2 Model Spa	8/5/2015 5:25 AM	Text Document	5 KB
Documents	*				
- Pictures					







s Name Date modified Type Size S Name Date modified Type Size S Name Date modified Type Size S Name Date modified S STD File 934 KB S S S S S S S S S S S S S S S S S S S
s lementActions.FeResults 8/5/2015 12:04 AM FERESULTS File 695,591 KB lementNodalForces.FeResults 8/5/2015 12:08 AM FERESULTS File 2,041,862 FiniteElementModel.FEM 8/5/2015 5:25 AM FEM File 2,223 KB InfluenceSurfaces.sur 8/5/2015 1:01 AM SUR File 83,979 KB NodalDisplacements.FeResults 8/5/2015 12:03 AM FERESULTS File 606,051 KB
s ElementNodalForces.FeResults 8/5/2015 12:08 AM FERESULTS File 2,041,862 FiniteElementModel.FEM 8/5/2015 5:25 AM FEM File 2,223 KB InfluenceSurfaces.sur 8/5/2015 1:01 AM SUR File 83,979 KB NodalDisplacements.FeResults 8/5/2015 12:03 AM FERESULTS File 606,051 KB
Image: Solution of the second seco
ve Slave Surfaces.sur 8/5/2015 1:01 AM SUR File 83,979 KB Slave Surfaces.sur 8/5/2015 1:03 AM FERESULTS File 606,051 KB
ve B/5/2015 1:01 AM SUR File 83,979 KB NodalDisplacements.FeResults 8/5/2015 12:03 AM FERESULTS File 606,051 KB
NodalDisplacements.FeResults 8/5/2015 12:03 AM FERESULTS File 606,051 KB
NodalReactions.FeResults 8/5/2015 12:03 AM FERESULTS File 84,321 KB
s ransverseLoaderPatterns.dat 8/5/2015 5:31 AM Zipped File 29 KB
TransverseLoaderPatterns.txt 8/5/2015 5:31 AM Text Document 33 KB





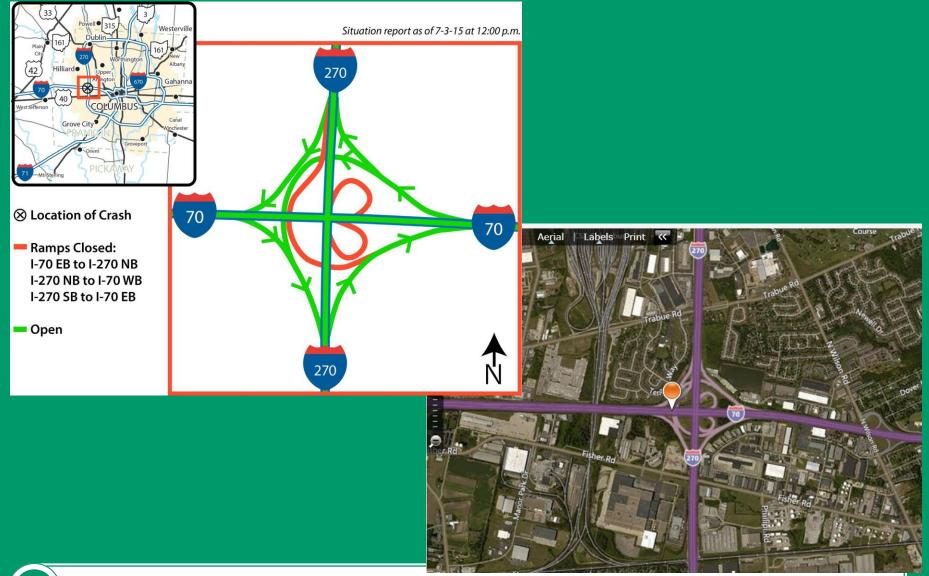


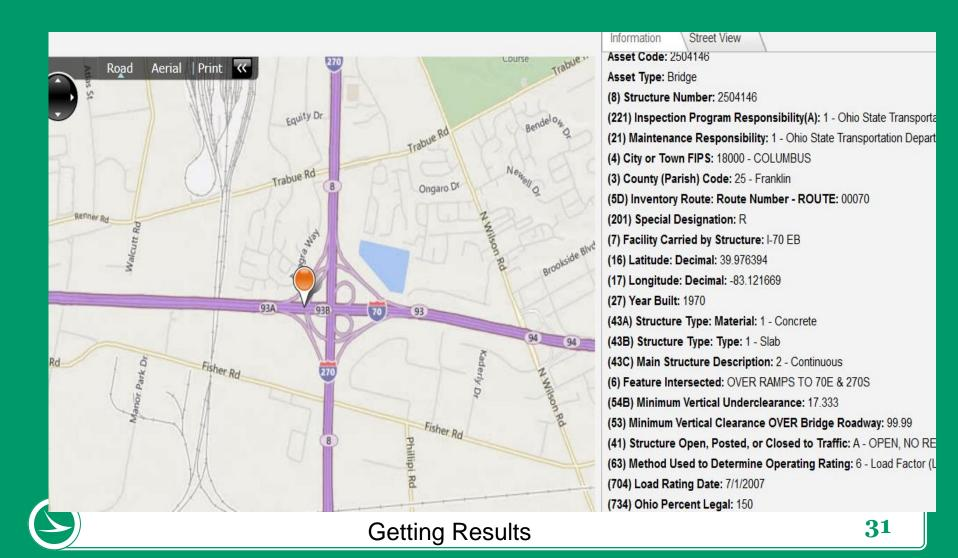
Questions?

Amjad Waheed, P.E. Bridge Management & Rating Engineer Ohio DOT Amjad.Waheed@dot.ohio.gov (614) 752-9972









IR-70 West of Columbus, Ohio July 1, 2015

7/1/2012506:06:25/AM side) 2015-07-01 06:06:25



